

Honda CRF1100 Africa Twin DCT


SUPPLEMENTARY MANUAL

for SH-V4 + SH-UO1

SECURE THE BIKE ON A STAND.



REMOVE THE FAIRINGS ON THE LEFT SIDE.



LOCATE THE 12-POLE DASHBOARD CONNECTOR.

SPEEDOHEALER



Honda CRF1100 Africa Twin DCT

SUPPLEMENTARY MANUAL

for SH-V4 + SH-UO1




SPLICE THE SPEEDOHEALER WHITE WIRE TO THE PINK WIRE END, WHICH GOES TO THE DASHBOARD CONNECTOR.


SPLICE THE SPEEDOHEALER GREEN WIRE TO THE PINK WIRE END, WHICH IS AT THE WIRING HARNESS SIDE.

SPLICE THE SPEEDOHEALER BLACK WIRE TO ONE OF THE SOLID GREEN GROUND WIRE.

> SPLICE THE SPEEDOHEALER RED WIRE TO THE BLACK/RED WIRE.



2020-





RECOMMENDED POSITION FOR SPEEDOHEALER.